



# **GENERAL DESCRIPTION**

The Model DT-700 Series Pilot Temperature Controllers provide accurate, dependable temperature control when used with various final control elements such as valves, switches, dampers, air motors, etc. in pneumatic control systems. Such systems, depending on relative action of pilot and final control element, may control either heating or cooling or both heating and cooling, and may be arranged so that valves will either open or close on loss of pilot supply pressure.

SPECIFICATIONS
<b>Control Action</b> Direct (output pressure increases with increase in temperature at sensing element) or Reverse. Control action is field reversible.
<b>Temperature Ranges</b> 50 to +150° F, 50 to 250° F, 150 to 350° F, 10 to 120° C, or specify any 200° F or 110° C span.
<b>Temperature Adjustment</b>
Over-run Protection Protected to 700° F
<b>Proportional Band Adjustment</b> $5^{\circ}$ F @ $(2-1/2 \text{ psi}/^{\circ} \text{ F})$ to $25^{\circ}$ F $(1/2/^{\circ} \text{ F})$
Pilot Supply
Pilot Supply Pressure 18 to 20 psi normal; 40 psi max
Pilot Consumption Air – 12 SCFH maximum
Output (Control) Pressure
<b>Bulb Pressure Limitation</b>
<b>Pressure Gages</b> (two supplied) Dual scale dials graduated 0-30 psi and 0-2.1 kg/cm <sup>2</sup> .
Materials: Bulb

Pilot Valve ...... Type 303 stainless steel Housing and Other Parts ...... Brass or bronze

# **FulTrol**® **Pilot Temperature Controller** DT-700 Series



Model DT-700-A1 Direct Model DT-700-A2 Reverse

#### **Features and Benefits:**

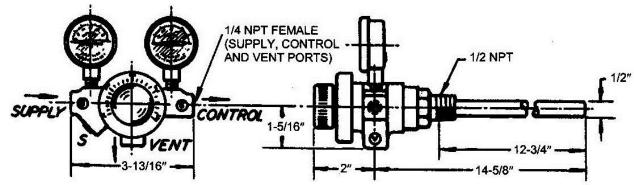
- Non-Indicating Type for Pneumatic **Control Systems.**
- Ranges to 350° F.
- Control Point Adjustable over 200° F Spans.
- "Overrun" Temperature Protection.
- Adjustable Proportional Band.
- **Control Action Easily Field Reversible.**
- Simple, Straight Forward Design, No Levers or Pivots.

# **Connections:**

<i>Supply</i>	1/4" NPT
Control	1/4" NPT
Vent	1/4" NPT*
*(Controller supplied with a plug in the vent	port.

The plug has a small hole to bleed air.)

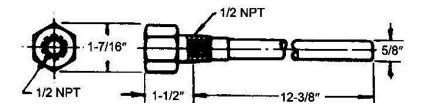
#### **Dimensions**



DT-700 Controller

#### **Bulb Well No. 97181-A1**

For FulTrol bulb where high pressure or extreme corrosives are encountered. Stainless steel. Maximum non-shock pressure: 1000 psi at  $150^{\circ}$  F, 750 psi at  $350^{\circ}$  F.



#### **OPERATION**

The FULTROL controller uses the familiar rod and tube principle to control the pilot pressure applied to final control devices such as diaphragm control valves as temperature around the sensing element (bulb) rises and falls.

On temperature rise, the stainless steel tube which forms the outer member of the sensing element increases in length. Its outer (moving) end is connected to the pilot valve by an inner invar rod which has a very low coefficient of expansion. Thus the pilot valve is repositioned by movement of the stainless steel tube, and pilot output (control) pressure is proportional to temperature changes. With a direct-acting controller, output pressure increases with rising temperature. A reverse-acting controller produces decreasing output pressure as temperature rises.

Fig. 1 shows the internal schematic of the pilot controller. The thermostatically actuated pilot valve is in the vent line. Supply pressure is admitted through an adjustable orifice, the setting of which determines the controller's proportional band. On direct acting models, low temperature at the sensing bulb gives maximum vent valve opening to increase the rate of bleed beyond the capacity of the orifice and thus the output pressure passed through to the final control device is decreased. With the pilot valve reversed, flow through the vent port is reduced to a minimum with low temperatures and supply pressure flowing through the adjustable orifice exits through the output port until output pressure approaches supply pressure values.

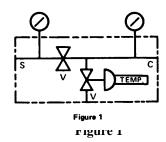
#### **ACCESSORIES**

PRESSURE REDUCING VALVE No. 97478 - Reduces air supply to 18 psi for operation of control valves, etc. Includes filter and drip well. 1/4" NPT female connections. Hex head adjusting screw or bakelite knob furnished as specified.

BOOSTER RELAY No. CR-100-A1 - Gives faster response on pneumatic systems requiring substantial air volume. All connections are 1/4" NPT female.

### CONTROL VALVES

Suitable for steam, gas, oil, water or other fluids. Valve sizes 1/4" thru 4". Both bellows actuated and diaphragm actuated types available.



# APPLICATIONS

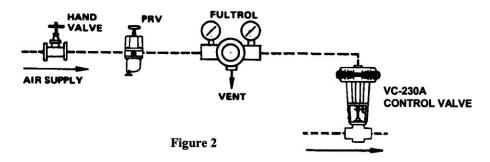
These application diagrams illustrate the use of the FulTrol Pilot Controller with Robertshaw's No. VC-230A and VC-231A diaphragm control valves. In all cases, the temperature sensing element of the FulTrol is assumed to be in the medium under control.

# **HEATING**

FulTrol Action	Control Valve Type	Valve Action On Rising Temperature	Valve Position Pilot Supply Failure
Direct	VC-230A w/ D.A. Valve VC-231A w/ R.A. Valve	Closes	Opens
Reverse	VC-230A w/ R.A. Valve VC-231A w/ D.A. Valve	Closes	Closes

# **COOLING**

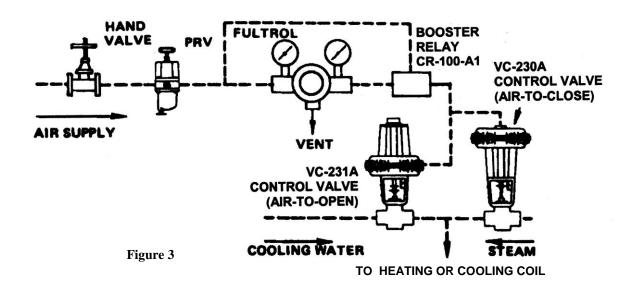
FulTrol Action	Control Valve Type	Valve Action On Rising Temperature	Valve Position Pilot Supply Failure
Direct	VC-230A w/ R.A. Valve VC-231A w/ D.A. Valve	Opens	Closes
Reverse	VC-230A w/ D.A. Valve VC-231A w/ R.A. Valve	Opens	Opens



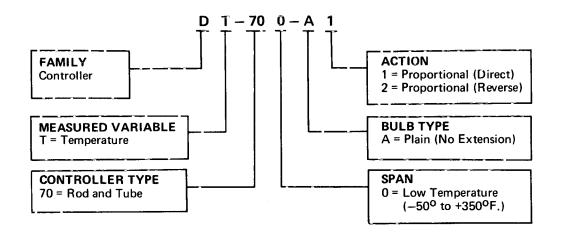
# **HEATING AND COOLING**

One air-to-close control valve and one air-to-open valve positioned by a direct-acting or reverse-acting Fultrol Pilot Controller, provide temperature control of a solution that must be heated to a specified point and then maintained at that temperature by a cooling means. Viz.; chrome plating process.

FulTrol Action	Control Valve		Valve Action On Rising Temperature		Valve Position Pilot Supply Failure	
	Heating Valve	Cooling Valve	Α	В	Α	В
Direct		VC-230A w/ R.A. Valve VC-231A w/ D.A. Valve	Closes	Opens	Opens	Closes
Reverse		VC-230A w/ D.A. Valve VC-231A w/ R.A. Valve	Closes	Opens	Closes	Opens



# **MODEL IDENTIFICATION**



# **HOW TO ORDER**

### Specify:

- 1. FulTrol model number (See model Ident.)
- 2. Quantity
- 3. Temperature Range
- 4. Control action (Direct- or Reverse-acting)
- 5. Operating pressure
- 6. Supply medium
- 7. Corrosive conditions, if any
- 8. Accessories
- 9. Invoicing and Shipping instructions.



Schneider Electric Systems USA, Inc. 1602 Mustang Drive Maryville, Tennessee 37801 Phone: (865) 981-3100 Fax: (865) 981-3168 http://www.robertshawindustrial.com

Q-2501 (1/19)

Printed in U.S.A.